County Employees' and Officers' Annuity and Benefit Fund of Cook County

A Component Unit of Cook County, Illinois



Popular Annual Financial Report

For the Fiscal Year Ended December 31, 2015 Published December 2016



Overview

The Cook County Pension Fund ("the fund" or "the plan") administers retirement, survivor, retiree health and disability benefits to employees and retirees of Cook County and the Forest Preserve District. The fund is pleased to present the very first publication of the Cook County Pension Fund Popular Annual Financial Report (PAFR) for the fiscal year ended December 31, 2015. This is a user-friendly companion to the Cook County Pension Fund Comprehensive Annual Financial Report (CARF), making the fund's finances transparent to all members and constituents. The information is compiled from the December 31, 2015 CAFR which can be found at CookCountyPension.com.

Fiduciary Net Position and Funded Status

The fund's fiduciary net position was \$8.6 billion as of December 31, 2015. That was a decrease of \$425.4 million, or about 4.7%, from 2014.

As of December 31, 2015, the fund was 55.4% funded on an actuarial basis. This means that the fund has \$0.55 for every \$1 in promised benefits.

About the Retirement Board

The pension fund is governed by a nine-member Retirement Board ("Board"), seven of whom are elected and two of whom are appointed. Of the elected members, four are elected by the employees of Cook County and the Forest Preserve District and three are elected by the annuitants of Cook County and the Forest Preserve District. The elected trustees serve staggered three-year terms, so that no more than three positions are subject to election in any given year. Of the appointed members, one is appointed by the Cook County Comptroller and one is appointed by the Cook County Treasurer. The appointed members serve for a term of two years.

Diahann Goode, who has served as a trustee since 2012, was reelected to her second term as a Cook County employee trustee. Patrick J. McFadden, who has served as a trustee since 2009, was reelected to his third term as a Cook County annuitant trustee. Dennis White was elected as Forest Preserve District employee trustee. The Forest Preserve District annuitant trustee resigned his position; on October 1, 2015, Joseph Nevius was appointed to fill the remainder of this term.



Overview

Members and Employees

	2015	2014
Employees	21,596	21,656
Annuitants & Beneficiaries	17,597	17,076
Actuarial Value of Assets	\$9.0 Billion	\$8.8 Billion
Fair Value of Assets	\$8.6 Billion	\$9.0 Billion
Employer Contributions	\$186.8 Million	\$190.0 Million
Employee Contributions	\$137.7 Million	\$129.3 Million
Funded Ratio	55.4%	57.5%
Projected Insolvency Date	2041	2039

Revenue

The fund receives income from employee and employer contributions as well as investment earnings.

- Employees contribute 8.5% (9% Sheriff Police) of their salary.
- Employer contributions are statutorily set at 1.54 times employee contributions collected two years prior.
- Investment earnings are used to make up the shortfall of contributions to help meet benefit payments.

Expenses

The fund paid \$632.9 million in annuity benefit payments during 2015 to 17,597 annuitants and beneficiaries; \$10.3 million in disability benefits and \$95.5 million in health benefits. Total expenses for 2015 were about \$777.1 million.

Investments

In 2015, the fund returned -0.1% after net of fees and the portfolio was valued at \$8.5 billion as of December 31, 2015. Investment returns have accounted for approximately 55% of the fund's income over the last 25 years.

Funding

For 2015, the funded status of the fund decreased modestly, as inflows from investment earnings and contributions were not sufficient to keep pace with benefit payments. On an actuarial basis, the funded status for the fund is 55.4% (relative to 57.5% in 2014). In 2015, the actuarial projected insolvency date is 2041.

To address the severity of the funding crisis, in 2015 the Cook County Board of Commissioners allocated an additional \$270.5 million through the Home Rule Sales. As of June 30, 2016, the fund received approximately \$81.8 million, having the beneficial impact of meeting current benefit payments and allowing fund investments to remain fully invested in the portfolio. The Board also continues to advocate for a permanent solution that guarantees long-term solvency for the fund.

Members

The fund had 52,383 active members, inactive members and retirees on December 31, 2015, a slight increase from 51,926 one year prior.

Members						
	2010	2011	2012	2013	2014	2015
Active Employees	23,165	22,037	21,447	21,287	21,656	21,596
Annuitants	12,460	13,023	13,609	14,080	14,437	14,922
Beneficiaries	2,518	2,532	2,565	2,597	2,639	2,675
Inactives	12,148	12,584	11,856	12,747	13,194	13,190
Total	50,291	50,176	49,477	50,711	51,926	52,383

Breakdown of Annuitant Pension Amount

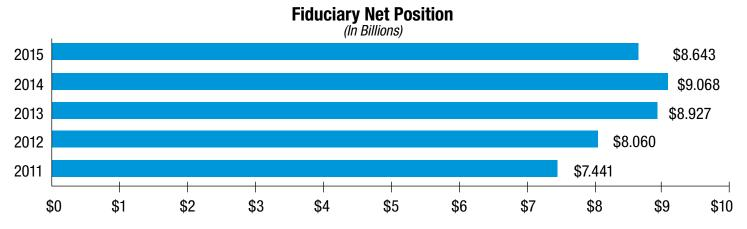
The typical Cook County annuitant receives a modest benefit, earned after decades of service. In 2015, about a third of annuitants receive an annual benefit of \$18,000 or less.

Annuitants by Pension Amount		
Annual Pension Benefit	Number of Recipients	%
Under \$6,000	2,035	11.6%
\$6,001-12,000	1,950	11.1%
\$12,001-18,000	1,607	9.1%
\$18,001-30,000	2,827	16.1%
\$30,001-42,000	2,592	14.7%
\$42,001-60,000	3,100	17.6%
\$60,001-78,000	2,173	12.3%
\$78,001-96,000	824	4.7%
Over \$96,001	489	2.8%
Total	17,597	100.0%

▶ Fiduciary Net Position and Funded Status

Fiduciary Net Position

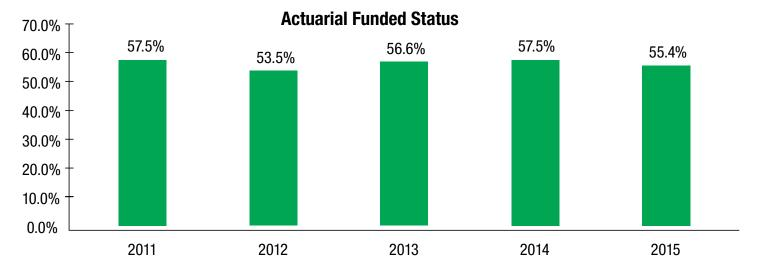
The fund's fiduciary net position was \$8.6 billion as of December 31, 2015. That was a decrease of \$425.4 million, or about 4.7%, from 2014. Over the last five years, the fund's fiduciary net position has increased by \$1.2 billion.



Actuarial Funded Status

The funded status is a measure to determine the financial strength of the plan as of the valuation date. It is determined as a ratio of the actuarial value of assets divided by the total actuarial accrued liability on the valuation date. A ratio of over 100% represents a pension fund that is fully funded, and a ratio of less than 100% represents a pension fund that is underfunded on the valuation date. As of December 31, 2015, the funded ratio of the fund is 55.4%. This represents a decrease of 2.1% from last year's funded ratio of 57.5%, as contributions remain flat while benefits are increasing.

Where presented, references to "funded ratio" and "unfunded accrued liability" are typically measured on an actuarial value of assets basis. It should be noted that the same measurements using fair value of assets would result in different funded ratios and unfunded accrued liabilities.



GASB Statement 67 Accounting Standard Impact on Funded Ratio

The fund adopted Governmental Accounting Standards Board (GASB) Statement 67, Financial Reporting for Pension Plans, during the year ended December 31, 2014. One noteworthy change was the required use of a blended discount rate to value the fund's pension liability when future contributions are expected to be insufficient to cover future benefit payments. For 2015, this methodology produced a blended investment rate of return of 4.15% rather than the fund's assumed actuarial investment rate of return of 7.50%. This resulted in a significantly lower funded ratio of 36.1% for the pension plan component of the fund (on an accounting basis).

Heath Benefits Overview

The healthcare plan is composed of annuitants and surviving spouse annuitants who have last worked for Cook County or the Forest Preserve District and meet eligibility criteria. The healthcare plan is self-insured, which means there is no underlying health insurance contract.

Effective January 1, 2015, UnitedHealthcare administers and provides administrative and health program management services for the plan. At December 31, 2015 and 2014, the number of annuitants and surviving spouses participating in the healthcare plan totaled 8,783 and 8,591, respectively.

The pension fund participates in a city agencies coalition for negotiating pharmacy benefits management and CVS/Caremark is the contract holder. The pension fund received \$3 million in drug rebates during 2015, and \$4 million in Retiree Drug Subsidy funds from Medicare. Medicare and pharmacy expenses are subsidized based on the discretion of the Board. In 2015, the subsidy was 52% of the total medical and pharmaceutical cost for annuitants, and 66% of the total cost for surviving spouses was subsidized. Members are able to insure their dependents at the same cost-share percentage.

Medical Plan Cost Control

During the past three years the plan developed a strategy that includes increased financial control and lower administration costs. These cost-control efforts steer services to higher quality and shift costs to Medicare where possible.

The following is a reconciliation of healthcare benefits payable for the years ended December 31, 2015 and 2014:

Healthcare Benefits Payable			
	2015	2014	
Healthcare benefits payable, January 1	\$9.8 million	\$9.3 million	
Claims incurred	\$95.7 million	\$87.8 million	
Claims paid	(\$95.5) million	(\$87.3) million	
Healthcare benefits payable, December 31	\$10 million	\$9.8 million	

The Board reviews the health benefits plan and costs annually. The health benefits program is subject to change at any time at the discretion of the Board. Any information on the current program of benefits is approved for the current year only and is not a guarantee of future benefits.



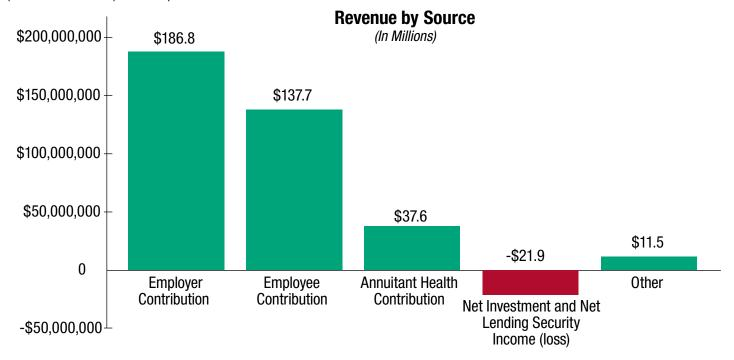
Revenue and Expenses

Revenue

The fund receives income from employee and employer contributions as well as investment earnings. Revenue during 2015 totaled \$351.7 million.

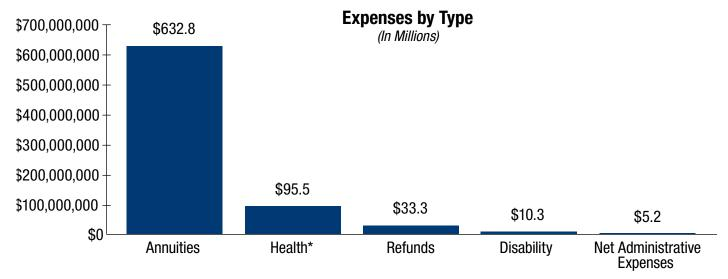
The employer makes payments to support the fund's benefit system. Employer contributions decreased to \$186.8 million in 2015 from \$190.0 million in 2014. Employer contributions are statutorily set at 1.54 times employee contributions collected two years prior.

Employee contributions increased to \$137.7 million in 2015 from \$129.3 million in 2014. Employees contribute 8.5% (Sheriff Police 9%) of salary.



Expenses

The fund's expenses include annuity, disability and health benefits, refunds to members and the cost to administer the plan's benefit system. Total expenses during 2015 totaled \$777.1 million; of that, approximately \$632.8 million was paid in annuities, \$10.3 million in disability benefits and \$95.5 million in health benefits.



^{*}Net Health Expense is \$50.8M. The \$95.5M does not include revenue sources from the Annuitant Health Contribution of \$37.6M and approximately \$7.1M in rebates (reflected in "Other").

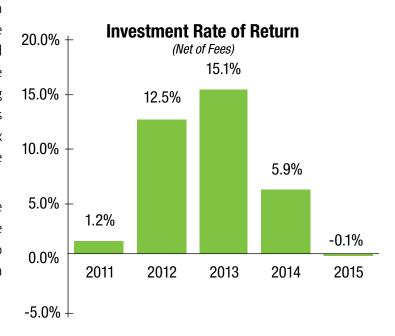
Investments

One of the most important functions of the Board is to determine how to invest its employee and employer contributions. The Board does this by setting a target asset allocation for the fund's investment portfolio. Over long periods, research shows that asset allocation is the strongest driver of overall investment performance.

It is the mission of the fund and the investment staff to optimize the total return of the fund's investment portfolio, acting at all times in the exclusive interest of its members. The fund's investment department works with independent professional investment managers and investment consultants to achieve investment performance goals through a well-diversified pool of investments.

In 2015, the fund returned -0.1% net of fees in an environment where widely tracked global indices were largely negative to slightly positive. Real estate and hedge fund strategies helped to minimize downside market impact. China's slowdown, weakness in emerging markets, dollar appreciation and falling commodity prices all weighed on international market performance. In six of the last seven years, the fund has generated positive absolute returns.

Investment returns account for approximately 55% of the fund's income over the last 25 years, which has been the largest contributor to the plan. While investments help support benefit payments, investment returns are not a sustainable solution to address the funding challenges.



Investment Portfolio as of December 31, 2015 (In Billions of Dollars)			
Asset Class	Fair Value	Allocation	
Domestic Equity	\$2.6	31%	
International Equity	\$1.7	20%	
Fixed Income	\$2.0	24%	
Real Estate	\$0.8	9%	
Hedge Funds of Funds	\$0.8	9%	
Private Equity	\$0.2	2%	
Short-Term Investments	\$0.4	5%	
Total Investments	\$8.5	100%	



Pension Fund Retirement Board

Alexis Herrera - President • Patrick J. McFadden - Vice-President • Diahann Goode - Secretary

John E. Fitzgerald • Andrew Jatico • Bill Kouruklis • Joseph Nevius • Dennis White • Lawrence L. Wilson, CPA



Contact Us

County Employees' and Officers' Annuity and Benefit Fund of Cook County
Forest Preserve District Employees' Annuity and Benefit Fund of Cook County
33 N Dearborn St, Suite 1000, Chicago, IL 60602

phone: (312) 603-1200 • fax: (312) 603-9760 • web: CookCountyPension.com • email: info@countypension.com